Formula 500 Super Sport Crossover (2021-) Brief Summary

The Formula 500 SSC combines an open bow and deck layout with a full cabin to create an inviting day boat with overnighting capabilities and offshore cruising. She is powered by quadruple 600-hp Mercury 7.6L V12 Verado outboards and is essentially a watersports-oriented express cruiser.

Price


Base Price

Test Results

RPM	MPH	Knots	GPH	MPG	NMPG	STAT. MILE	NM	dBa
700	4.3	3.7	5.7	0.8	0.7	441	383.8	59.4
1000	6.2	5.3	45.3	0.1	0.1	80	69.1	57.5
1500	8.4	7.3	13.2	0.6	0.6	372	323.7	58.9
2000	10.2	8.8	22.9	0.4	0.4	260	226	58.4
2500	10.8	9.3	37.6	0.3	0.2	167	145.4	59.2
3000	18	15.7	65.9	0.3	0.2	160	139.1	62.5
3500	31.6	27.5	86	0.4	0.3	215	187	65.4
4000	39.4	34.2	114.1	0.3	0.3	202	175.4	66.8
4500	43.9	38.2	106.9	0.4	0.4	240	209	66.3
5000	50	43.5	117.5	0.4	0.4	249	216.5	73.9

RPM	MPH	Knots	GPH	MPG	NMPG	STAT. MILE	NM	dBa
5500	55.1	47.9	147.5	0.4	0.3	218	189.9	74.3
6000	63.6	55.3	200.6	0.3	0.3	185	161.2	74.8
6400	66.4	57.7	208	0.3	0.3	187	162.3	75

View the test results in metric units



Specifications

BEAM	14'6" 4.42 m
Dry Weight	43,400 lbs. 19,685.9 kg
Tested Weight	48,370 lbs. 21,940.26 kg
Draft	51" 129.54 cm
Draft Up	
Draft Down	
Air Draft	
Deadrise/Transom	19°
Max Headroom	6'7" 2.01 m
Bridge Clearance	19'5" 5.92 m
Weight Capacity	
Person Capacity	
Fuel Capacity	650 gallons 2,460 L
Water Capacity	100 gallons 380 L
Length on Trailer	
Height on Trailer	
Trailer Weight	

Total Weight	48,370 lbs. 21,940.26 kg
Aft Deck	
Salon Inside Width	
Salon Fore & Aft	
Salon Height	
Salon Volume	
Galley Volume	
Master SR Width	
Master SR fore & Aft	
Master SR Overhead	
Master SR Volume	
Eng. Room Volume	

Acceleration Times & Conditions

Time to Plane	6.6 seconds
0 to 20	
Ratio	
Props	33p

Load	3 persons; 2/3 fuel; full water; 50 lbs. gear
Climate	78 deg.; 65 humid.; winds: 5-10; seas: 0

Formula 500 to Suknown

The new 500 SSC measures 53'4" (16.26 m) overall and 50' (15.24 m) from the bow to the transom with a 14'6" (4.42 m) beam. She was introduced in February 2021.

Report by Eric Colby Brief Summary

Formula Boats is expanding the boundaries of the crossover bowrider with the debut of the company's flagship, the 500 Super Sport Crossover. She combines an open bow and deck layout with a full cabin to create an inviting day boat with overnighting capabilities and offshore cruising. She is powered by quadruple Mercury V12 7.6L Verado 600-hp outboards and is essentially a watersports-oriented express cruiser. With a highly polished painted hull, she will be immediately recognized wherever she goes.

Mission Statement

The Formula 500 SSC is intended for owners who want to take off to the islands or other inviting destinations for fishing, scuba diving, swimming, or to use water toys, but who also want a boat large enough for entertaining friends and family as a day boat. By including a master cabin below and an elegant U-shaped banquette forward, and a galley and large head, she can also serve as a cruiser for extended adventures. Her hull, construction and amenities mean that she is a four-season yacht that can go anywhere where fuel is available.

Overview

The Formula 500 Super Sport Crossover was designed by John Adams to be the next evolution in the SSC series. She has more than 40 (12.19 m) linear feet of cockpit space that flows on a single level from the swim platform to the bow seating area. Formula's SmartZone concept optimizes the space with a helm console to starboard and separate areas that offer passengers the choice of traveling under the hardtop or in open air. Belowdecks she has 6'7" (2.0 m) of headroom, sleeping accommodations for four, a private standup head and a partial galley.

Formula 500 SSC Major Features

- Quadruple Mercury V12 7.6L Verado 600-hp outboards
- Mercury Joystick Piloting
- Seakeeper 9 gyro stabilization
- 64,000 BTU reverse-cycle air conditioning
- 16 kW diesel generator with sound shield
- Raw-water sea chest manifold system
- 65" (165.1 cm) retractable TV w/Bose soundbar
- Triple forward-facing bow seating area
- Motorized SureShade aft and sun awning forward
- Powered sun window shades on both decks
- 4 full-spectrum underwater lights
- Glendinning motorize 50 amp cord reel
- Galleys on both decks with a grill aft
- Stern all-sports launching platform

Formula 500 SSC Features Inspection

The Stern

One of the signature elements of the SSC series is the large full-beam swim platform that offers easy boarding. There are boarding ladders in lockers on each side. On the transom to port is an aft-facing lounge that converts to a doublewide sunpad, while to starboard, a utility locker has dedicated space for four fenders plus connections for shorepower and cable and a transom shower and city-water inlet.

Formulau500 to Suknown

The swim platform on the 500 SSC offers 71 sq. ft. (6.6 sq.m) of open space.

There's a Gaggenau electric grill and a pop-up LED light just ahead. For entertainment, there's a waterproof stereo control, four JL Audio speakers and a 200-watt subwoofer. The upholstered sport station just ahead of the outboards has six stainless-steel cupholders and can be upgraded with available racks for Seabob F5s or stand-up paddleboards.

The Cockpit

A gated central passageway makes it easy to head forward into the aft cockpit. It's in line with the entry to the salon to make it easy to move about the 500 SSC. To port is a horseshoe-shaped lounge around a stationary Corian table that has four stainless-steel beverage holders and a center popup LED accent light. An optional power-adjustable table lowers and fills in with a cushion or drops all the way into the deck.

To starboard is an L-shaped lounge with a 54-gallon (204.41-L) cooler in the base. It's equipped with cooling coils so there's no need to add ice. Just ahead, two stools provide additional seating at the Corian cockpit bar. Overhead, a standard SureShade ATF retractable awning extends aft from the hardtop with the push of a button.

From the 2500 to SChnown

The aft port lounge has a backrest that can be adjusted for forward-facing travel.

Formula 500 to Suknown

Cockpit seats are finished in weather-resistant Pre-Fixx coatings and are made with Tenara element-resistant thread, DriFast Foam and StarLite XL synthetic marine panels.

From the 2500 to SChnown

Two barstools provide seating for a pair without taking up a lot of space in the cockpit. A glass bulkhead descends between the bar and galley with the push of a button.

The Main-Deck Cabin

A full-width power-retractable glass bulkhead system allows the boat's cabin to be opened up, coupe-style, or to be closed to the weather. This gives the 500 SSC year-round cruising capability thanks to the 18,000 BTU reverse-cycle air conditioning system in the mid-salon and the 30,000 BTU system at the helm.

To port are a raised L-shaped raised lounge finished in Ultraleather upholstery and a Corian dining table that has two clever fold-out stools to add to the capacity without restricting the flow for passage. To starboard, the salon galley is U-shaped and has a stainless-steel sink, a Vitrifrigo All-In-One dual drawer refrigerator/freezer, a Samsung PowerGrill Duo convection-microwave oven, six hardwood dovetailed drawers and storage.

From Uta 500 tas Chrown

Putting the salon lounge on a raised platform improves the view out the large side windows, and notice the fold-out stools on the table base.

From Ut 2 500 to SUknown

Here's another view of the port lounge looking aft from the helm, with the fold-out stools removed.

Formulau500 tSSCknown

Light colors for the countertops, cabinets and deck give the salon an open, bright feel, as does the extralarge window.

The Helm

On the leading edge of the galley is a digital switching display. There's an identical Raymarine Axiom+ 12 display and wireless iPad that controls the system at the helm. Triple command seats have individually adjustable seat bottoms so the driver and two companions can customize their riding positions. Power-adjustable-height footrests enhance customization. Air conditioning vents in the helm seat backs keep everyone cool and double as windshield defoggers.

The composite dash is equipped with two Raymarine Axiom XL 24 widescreen color chartplotters with standard 48" (121.92cm) Raymarine open-array radar and FLIR M332 thermal camera, Joystick Piloting System, SmarCraft Vessel View, Bennett trim tab controls and waterproof accessory switches. To starboard are new digital controls with individual trim on the front, collective trim on the side, individual start stop buttons on the back and single start-stop on the side and a digital screen. The ignition switches and theft deterrent system are hidden behind a hinged panel in the dash.

The Rockford-Fosgate stereo with Bluetooth and USB port pumps out the tunes through 16 JL Audio multi-color LED lighted chrome-finished speakers in the cockpit with 800 watts of amplification and four lighted 200-watt subwoofers. Overhead, the Taylor Made glass sunroof has Poseidon retractable sunshades.

From Uta 500 tas Gknown

The 500 SSC's helm has an open flow through the area.

Formula 500 to Suknown

The helm has everything a captain needs to stay in control but doesn't overwhelm.

The Bow

To port, the unique Formula slide-open windshield and clear acrylic air dam provide easy passage to the bow. Three lounges with forward-facing backrest extend across the front of the helm console and backrests

wrap all the way around so passengers can pick their most comfortable perch. Fold-up armrests for the forward-facing lounge enhance security and two electrically actuated tables with filler cushions can be lowered to turn the area into a protected sunpad or playpen area.

A bow sunshade erects on stainless-steel supports to provide protection from UV rays. Pop-up LED lights keep the fun going when the sun sets. There's dedicated storage for the shade, seat covers and filler cushions. On the foredeck, the 500 SSC is equipped with a concealed windlass, with a digital counter for the 250' (76.2m) rode and a polished steel anchor. There's also a freshwater washdown system for the anchor. Covers come standard for all outside upholstery.

From the 2500 to SChnown

The angled backrest for the bow seats creates chaise-style lounges and the window in the base provides light for the cabin.

From the 2500 to Suknown


Shown here is the chaise-style lounge.

From the 2500 to SChnown

The seats wrap around to starboard with full coaming pads so passengers are always resting against a softer surface than fiberglass. The port side of the bow has a small bench and waterproof controls for the stereo.


Formula 500 SSC Performance

The Numbers. The Formula 500 SSC has an overall length of 53'4" (16.25 m), a beam of 14'6" (4.41 m) and she draws 51" (129.54 cm). She has an empty weight of 43,300 lbs. (19,685 kg) and with 98% fuel and three people on board we had an estimated test weight of 48,370 lbs. (21,940 kg).



This is a large boat, measuring 53'4" (16.26 m) long overall and weighing in at more than 48,000 lbs. (21,940.26 kg).


With the four 600-hp Mercury V12 Verados turning 33" (83.82 cm) pitch prop sets, we hit a top speed of 66.4 mph at 6400 rpm. Best cruise came at 5000 rpm where we recorded 50 mph and 117.5 gph, which translated to .4 mph and a range of 249 miles with 10 percent of the boat's 650-gallon (2,460-liter) fuel capacity. Because of the two-speed transmission in the V12 Verados, when we accelerated from 4000 to 4500 rpm, the fuel burn drops from 114 gph to 106 gph. Equally remarkable is that the 500 SSC stays on plane down to 18.3 mph. She accelerated to 20 mph in 5.8 seconds, planed in 6.6 seconds and hit 30 mph in 10.4 seconds and we passed through 40 in 14.6 seconds.



The 500 SSC tops 65 mph and she's as stunning as she is capable, with gleaming painted hullsides and the engines are color-matched.

New Technology. Two of the most important technological advancements on the V12 Verado are the two-speed transmission and that only the lower units articulate when the steering wheel is turned. The latter allows the engines to be mounted only 4" apart and gives the lower units move 45 degrees in each direction, which is more than conventional outboards. We were impressed by how quiet the ride was at the helm. Running at 40 mph and 4200 rpm, we recorded only 73 decibels, which is basically conversation level. When we put the 500 ASC into a hard turn at 50 mph, she came around 180 degrees in 25 seconds and, thanks to the counter-rotating prop sets, there was no ventilation. Regarding the two-speed transmission in the outboards, we never felt the shifting take place. It provides more torque in the beginning and then the boat planes and shifts to second gear, improving efficiency and economy. When we shifted in and out of gear, we felt and heard nothing. To give an idea of how precise the 500 SSC's handling felt around the docks with 2,400 hp and 28 propeller blades, our test boat didn't even have a bow thruster.

Formula also smartly rigged the engines with the outboard engines fed by one fuel tank and the two inboard outboards are fed by the other one. If one tank gets contaminated, two of the engines can still be used to get home and they won't just be running on one side.



Go ahead and crank the wheel at 50 mph. The counter-rotating propellers on the V12 Verados held their grip during all maneuvers.

Storage and Systems

The 500 SSC is equipped with 26 beverage holders plus easy-access storage for carry-on gear underneath the seats and in lockers positioned throughout the boat. There are 11 molded and gel-coated fiberglass compartments finished plus a Yeti Tundra 35 cooler on a pull-out drawer.

Dual USB charging stations are also conveniently located in all the gathering areas. For entertainment, there are underwater LED multicolor lights and a Sound-to-Light with Wi-Fi control that features full-spectrum color choices that sync to the music.

Battery power is provided by five engine-start and three auxiliary marine units.

A 16-kW diesel generator has its own battery and a separate 50-gal. (189 L) fuel tank. This is an important safety installation.

A Seakeeper 9 gyro stabilizer comes standard.

Systems Access Beneath a service hatch in the deck, there's an enormous lazarette-style compartment stern are the engine start batteries. In the center is a large sea chest. Water heater and house batteries are to port. Between the two fuel tanks is the Seakeeper 9 gyrostabilizer and ahead of that is a 16 kW generator. There's a Dometic compressor for the undersea chiller above along with the Glendinning cord reel.

Formula 500 SSC Accommodations Going Below

A sliding hatch adjacent to the helm provides entry to the 500 SSC's cabin. Solid Corian steps lead down to a fully molded cabin liner with woodgrain-finish decking and 6'7" (2 m) of headroom. Opening windows, a motorized blind system, tinted skylight and forward window with privacy glass let a user control the amount of light that enters the area. Similarly, 16,000 BTU air conditioning with a UV purifier provides control of the climate. The main distribution panel and an iPad charging station are easily accessed.

Dining Banquette

Forward, an Ultraleather lounge wraps around a table that can be lowered with the push of a button to fill in, creating a berth. As we've seen on other Formula models, sleeping legroom is improved by raising the forward backrest.

From the 2500 to SChnown

An opening window to port of the V-berth lets in natural light and fresh air.

From the total auto of the second

The 32" (81.28 cm) TV is tucked away on the bulkhead so just about everyone on the forward berth can see it.

The Aft Cabin

Formula calls the 500 SSC's aft cabin a "private retreat." It has a memory foam Aerus queen berth with an upholstered headboard with individual reading lights and side storage with a shelf, a wireless phone charger and dual USB charging ports.

Across from the berth to starboard, the Ultraleather sofa provides a place to just sit and relax. It's flanked by consoles that have storage, wireless phone chargers, pop-up 120-volt outlets, dual USB charging ports, stereo volume control, an iPad LaunchPort inductive charging system and 32" LED/LCD Smart TV with a soundbar and Blu-ray player.

From the 2500 to SChnown

The queen-sized Aerus memory-foam berth is permanently made up so owners, or their children, can just lay down and nap during the day or be made up for overnight cruising.

From the 2500 to SChnown

The aft cabin lounge is flanked by end tables equipped to charge almost any phone or tablet.

The Lower Cabin Galley

The cabin galley can be finished in an open-grain or high-gloss. It has a lighted backsplash panel, full Corian countertop, a stainless-steel sink with a Corian cover, a stainless-steel Isotherm pull-out refrigerator, a microwave oven, a Keurig coffee maker and a concealed trash container. The nearby electronics tower has a remote for the stereo, climate control, switches to adjust the table height and a LaunchPort inductive iPad charging system.

Digital switching controls all lighting and air conditioning and relays chartplotter and engine data. A separate app controls the stereo's four cabin speakers, while the 32" LED/LCD Smart TV has a soundbar and Blu-Ray. A seven-spot wine chiller is to starboard. Storage includes a dedicated compartment for the Dyson V11 vacuum cleaner and a cedar-lined hanging locker.

From Uta 500 tas Chrown

The Keurig coffee maker and microwave oven ensure that guests don't have to venture out to the cockpit for their morning cup of Joe.

The Head

At the bottom of the cabin stairs to starboard is the door to the private head. It has a vanity with a Corian countertop, a vessel sink and large mirrored upper cabinet. The toilet is a Vacuflush and the separate shower has rain-style and wand heads behind the tempered glass door.

From uta 500 tas Chrown

The head compartment looks like something we'd expect to see in a larger boat.

Power Choices

The 500 SSC comes standard with quadruple Mercury 600-hp V12 Verado outboards. The boat has Formula's FAS3Tech multi-step bottom design and she's built with the company's proven one-piece stringer and bulkhead grid that's chemically bonded and fiberglassed in place. Small, egg-crate-type stiffening is glassed into the bottom of the boat creating remarkable hull strength. The hull and deck are also chemically bonded before the joint is thru-bolted and protected by a PVC rubrail with a stainless-steel insert.

Paint, Not Gelcoat

Formula uses the best gelcoat material on the market, but even it is subject to oxidation with time. A conscientious program of compounding and buffing can keep it bright for years. Painted graphics come standard. But – our recommendation is: take up Formula's optional offer of Axalta Chroma Premier polyurethane basecoat that's protected by an Imron Elite clearcoat. The finish outlasts gelcoat and doesn't need to buffed as often to maintain its luster. It also creates the best-looking exterior finish in the industry, in our opinion.

Formula's Flex plan also lets an owner take customization to the next level by letting a buyer come to the factory and select everything from interior fabric colors to pillow styles. In addition, Formula offers a "Your

From the 1500 to SChnown

Owners can choose among three different graphic patterns and a variety of colors all applied in polyurethane paint that's protected by a clear coat.

Options Worth Considering (not mentioned in the report)

- Carbon-fiber gangway w/rails and mounts
- TracPhone LTE-1 WiFi hotspot (requires KVH service)
- Mercury Premium Theft Deterrent System (requires Mercury service)
- Color-coordinated outboard cowl accents

Observations

Huge center console crossover boats have been all the rage the last few years, but when it comes to passenger comfort, versatility, and utility they are limited because of the center console design concept, which tends to keep people in a narrow area on the centerline. Formula has attacked the same market with a large boat that is far more comfortable and guest and owner-friendly. It uses the whole boat right out to her 14'6" beam. The result is three dinette lounges outside, inside and below – a moveable feast for all occasions and climates.

First, she has a large cabin with an extended sunshade so guests are out of the sun if wanted, or in it if desired. When it rains, or there is a chill in the air, the on-deck cabin keeps everyone cozy. On hot, humid tropical days open her up and enjoy the heat, or turn on the AC, and chill. Putting a queen bed in what is essentially a huge day boat is brilliant because it turns this vessel into an express cruiser in the crossover space. Because of her tasteful, enduring lines, she will be at home in stodgy Maine, or as avant-garde as they come on the French Riviera.

She is, perhaps more than anything, practical. We can't think of anything we'd like to do on a boat that can't be done on the new Formula 500 Super Sport Crossover. There is really nothing quite like her on the market.