Larson FX 1850 Dual Console Price

Base Price

Specifications

Length Overall	18'6"
BEAM	8'6"
Dry Weight	2400 Lbs
Tested Weight	
Draft	33"
Draft Up	
Draft Down	
Air Draft	
Deadrise/Transom	
Max Headroom	
Bridge Clearance	
Weight Capacity	1750 Lbs
Person Capacity	7
Fuel Capacity	36 Gal.

Water Capacity	
Length on Trailer	
Height on Trailer	
Trailer Weight	
Total Weight	
Aft Deck	
Salon Inside Width	
Salon Fore & Aft	
Salon Height	
Salon Volume	
Galley Volume	
Master SR Width	
Master SR fore & Aft	
Master SR Overhead	
Master SR Volume	
Eng. Room Volume	


Acceleration Times & Conditions

Time to Plane	
0 to 20	
Ratio	
Props	
Load	
Climate	

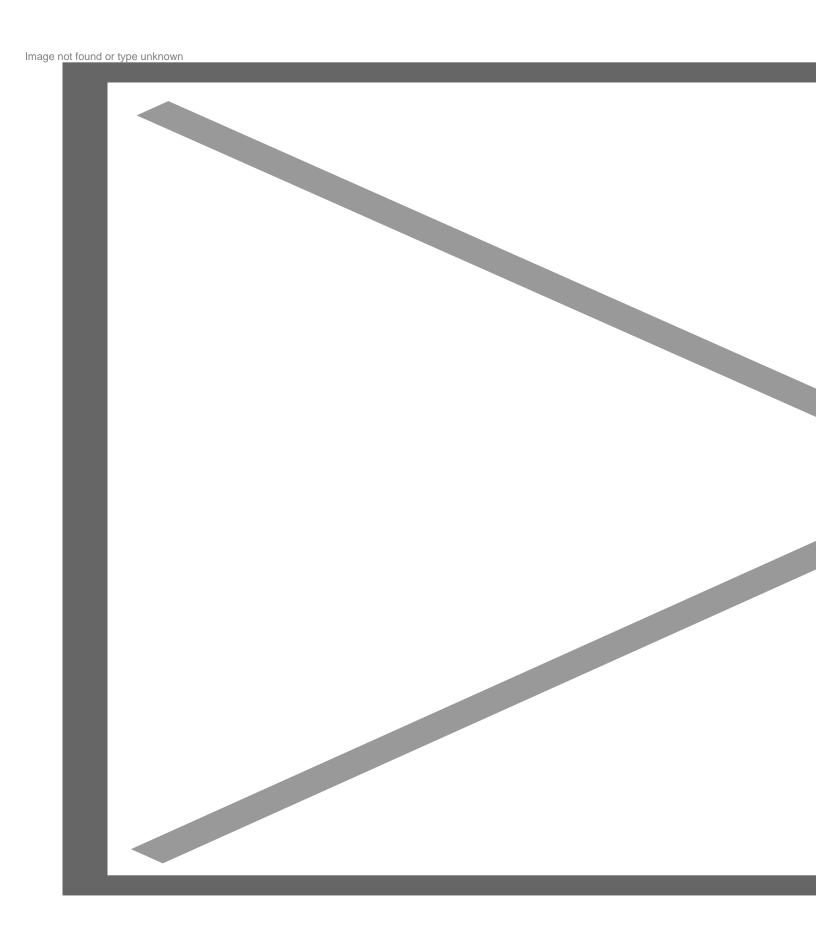
Builder Commentary


The 1850 Dual Console is as capable as they come. Deep chines and long strakes provide a stable ride while on plane, and a large forward keel allows for controlled back trolling. Rod and gear storage lines the boat, including lockable center storage for up to 16+ rods, gunnel rod storage and in-deck gear storage.


Layout





Interior












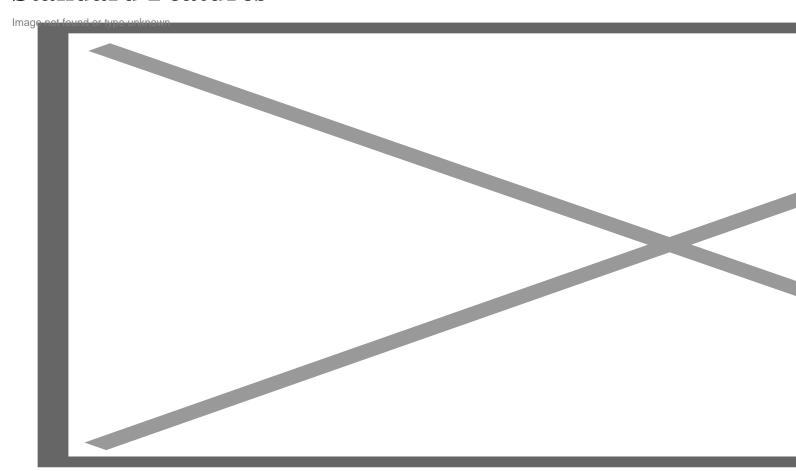






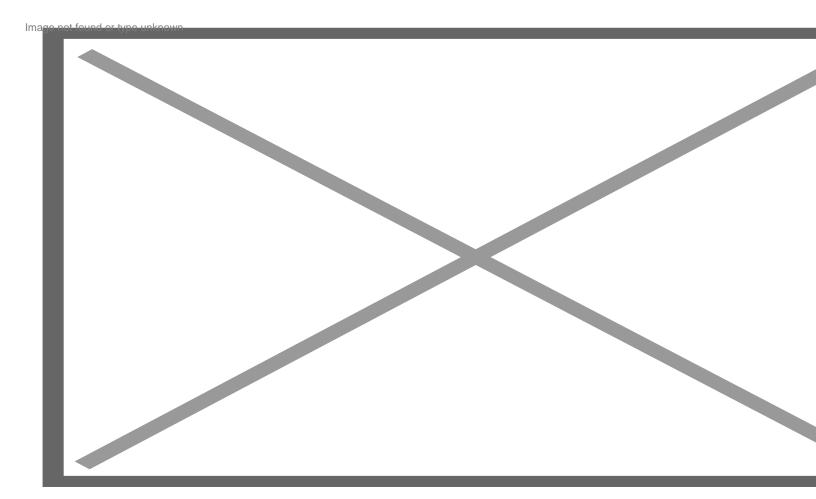


Standard Features



Gel Colors

• Red, Black, Grey, Blue, White, or Lime Green



Upholstery Colors

- Carbon w/Silver Accent
- Grey w/Carbon Accent
- Carbon w/Lime Green Accent

Hull & Deck

- Boarding Ladder 3-Step
- Bow Casting Platform
- Built-in Fuel Tank
- Cleats SS Pull Up (6)
- Deck Reinforcement for Down Riggers/Rod Holders
- Hull Graphics
- Integrated Fiberglass Floor
- Rubrail Black w/SS Insert

Stern Casting Platform

Electrical

- Automatic Bilge Pump
- Courtesy Lights
- Horn w/ SS Grill
- Instrument Panel Tach, Speedo, Trim &, Fuel Gauge
- Livewell Pump Timer
- Master Shut-Off Switch
- Navigation/Anchor Lights
- Trolling Motor Outlet (24V) Bow or Stern

Cockpit & Bow Area

- Aerated Bow Baitwell (18 gal) w/Light & Timer
- Aerated Stern Livewell (29 Gal/48") w/Light & Timer
- Bow Storage Nets (2)
- Bow Storage Compartments (4) w/Latches
- Bow Port Rod Buckle Tie-Downs for (4) 8' Rods
- Custom Steering Wheel (Chrome/Black)
- Dash Console Accent Panels
- Drink Cup Holders SS (6)
- Dual Console w/Walk-Thru Windshield
- Grab Handles
- Lockable Glove Box
- Hydraulic Steering Standard on 150 HP and Up
- Rod Storage: Center Lockable Storage Capacity Total (4) 7'-6" & (4) 6'-6"
- Port Rod Storage (3) 8' & Stbd Storage w/Self Draining Lower Floor & Cargo Net
- Trolling Motor Battery Storage Compartment (24 Volt)

Seating

- 7 x 7 Seat Bases (5)
- Driver Deluxe Seat w/Slider
- Passenger Fishing Seat (2) w/Removable Pedestal
- Stern Jump Seats Port & Starboard

Trailer

- 4.000 lb Painted Black w/ ShoreArmour Shoreland'r Trailer w/ Disc Brakes
- Custom Aluminum Rims
- Fenders SS Diamond Plate
- LED Lights
- Rear Ratchet Tie-Downs
- Swing Tongue

Technical

- 5/LIFE Warranty; Boat Only
- NMMA Certified
- Meets or Exceeds US Coast Guard & Canadian Regulations

Options

Engine & Performance

- Mercury®, Suzuki®, Yamaha®, or Evinrude® from 90HP to 200HP
- Hydraulic Steering (140HP and Below)
- Power Assist Steering

Seating

- Air Ride Pedestal w/Slider
- Fishing Seat w/Pedestal
- Fishing Seat w/Air Ride Pedestal w/Slider
- Butt Seat w/Pedestal
- Butt Seat w/Air Ride Pedestal
- Exchange Passenger Seat to Deluxe Seat w/Air Ride Pedestal w/Slider

Canvas

- Bimini Top w/Clear Connectors
- Bimini Top w/Windscreen
- Bow Cover

- Cockpit Cover
- Travel Cover
- Trolling Motor Storage Cover

Flooring

- Marine Mat Cockpit Floor, Gray (Glue-Down)
- Marine Mat Cockpit Floor, Gray (Snap-In)
- Marine Mat Stern & Bow Platform, Gray (Glue-Down)
- Woven Flooring Mat, Gray (Snap-In)

Trailer

- Galvanized Trailer
- Load Guides
- Spare Tire & Carrier (Aluminum)
- Spare Tire & Carrier (Galvanized)
- Transom Saver

Accessories

- Bow Pads
- Bow Rails (For Rod Holders)
- Canadian Capacity Plate
- Keel Protector
- Recirc/Oxygenator Livewell Stern
- Ski Tow Pylon
- Stern Rails (For Rod Holders)
- Transom Splash Guard

Kicker Motor

- Mercury®, Suzuki®, Yamaha®, or Evinrude® Prerig
- Mercury®, Suzuki®, Yamaha®, or Evinrude® 9.9HP

Optional Electronics

- Minn Kota® Trolling Motors (Bow or Stern)
- Minn Kota® Talon Shallow Water Anchors

- Humminbird® Fish Finders (Bow and Helm)
- Rockford Fosgate® Basic Stereo Package
- Rockford Fosgate® Prime Stereo Package
- Rockford Fosgate® Prime Subwoofer
- Battery Charger: 3 Bank 12/24v Stern
- Battery Charger: 3 Bank 12/24v Bow
- Battery Charger: 4 Bank 12/36v Bow
- Battery Charger: 4 Bank 12/36v Stern