# Chris-Craft Chris Craft Carina 21 Price

**Base Price** 

### **Specifications**

Length Overall	
BEAM	
Dry Weight	
Tested Weight	
Draft	
Draft Up	
Draft Down	
Air Draft	
Deadrise/Transom	
Max Headroom	
Bridge Clearance	
Weight Capacity	
Person Capacity	
Fuel Capacity	

Water Capacity	
Length on Trailer	
Height on Trailer	
Trailer Weight	
Total Weight	
Aft Deck	
Salon Inside Width	
Salon Fore & Aft	
Salon Height	
Salon Volume	
Galley Volume	
Master SR Width	
Master SR fore & Aft	
Master SR Overhead	
Master SR Volume	
Eng. Room Volume	

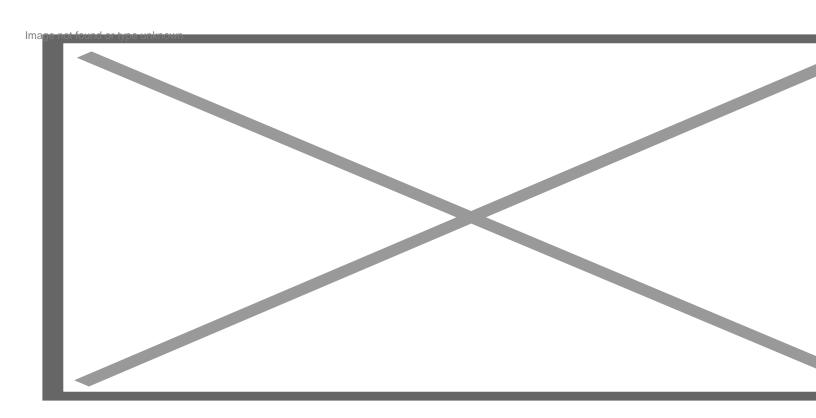
### **Acceleration Times & Conditions**

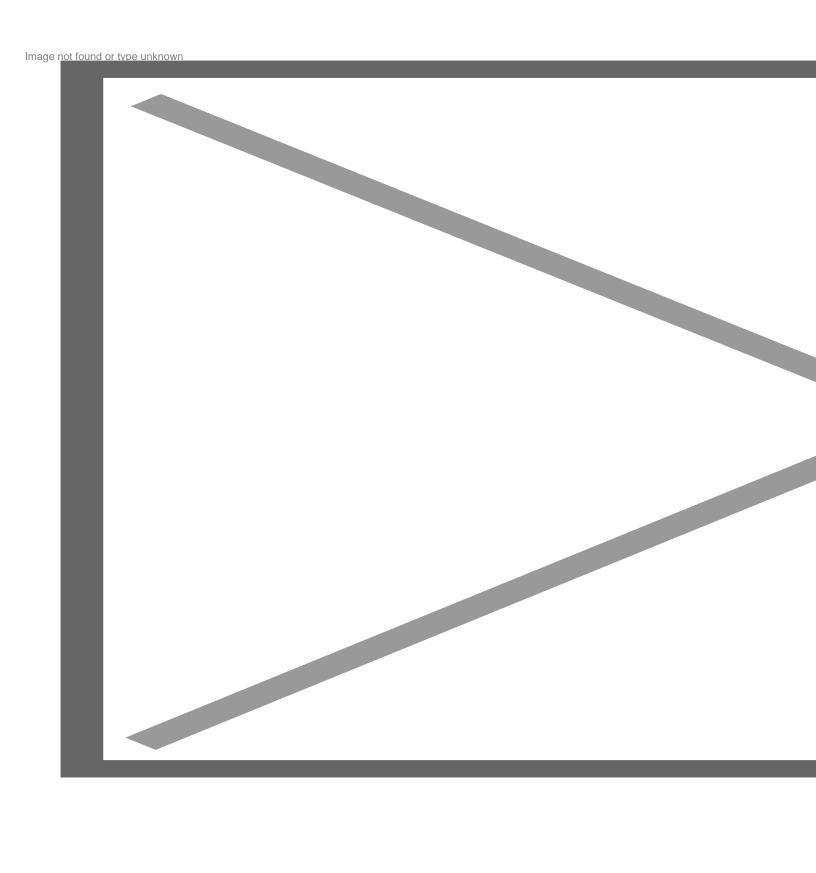
Time to Plane	
0 to 20	
Ratio	
Props	
Load	
Climate	

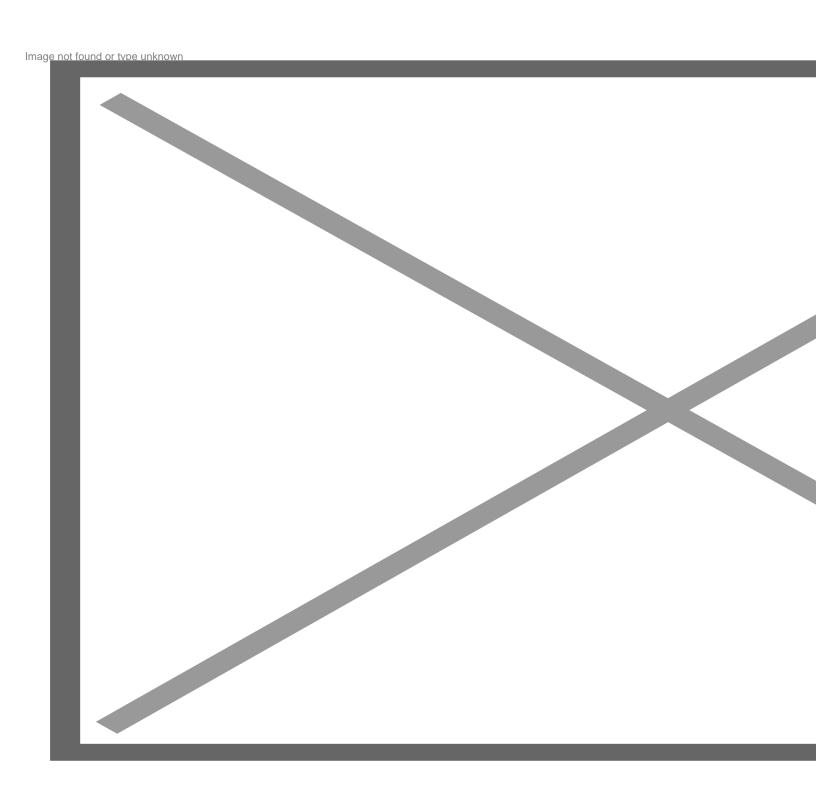
# **Builders Commentary**

That's the point. More elegant. So remarkably thoughtful, it even comes with its own fitted cooler to serve up a chilled beverage whenever you desire. The Carina 21 is the bowrider for those who ride a different wave – and leave the standard crowd in their wake.


### Layout











# **Interior**

















#### **Standard Features**

- Mercury- Push Button Start
- Teak Maintenance Kit
- Teak Caulk Color Choice Black or Blonde
- 3 Yr Chris-Craft Protection Plan
- 5 Yr Transferable Hull/Structural Warranty
- Bow Scuff Plate SS
- Certifications and Standards NMMA, ABYC, USCG
- Color Selections Boot Stripe Multiple Color Selections
- Color Selections Base Gel, Ivory Cream
- Deck Fill Plates SS
- Deck Diamond Pattern Non-Skid, Fiberglass
- Flag/Pennant Embroidered Chris-Craft and US Flag Kit w/SS Magnetic Pole and Base
- Gunnel Trim Rubrail Molded PVC w/SS Insert
- Hardware Bow and Stern Eyes, SS
- Hardware Bow Light Cover, SS
- Hardware Chrome Plated SS Fasteners
- Hardware Cleats, SS Mooring
- Hardware High-End Fit & Finish w/316L SS and Chris-Craft Logo
- Hardware Thru-Hull Fittings, SS
- Hull Chris-Craft Trademark Tumblehome Design
- Hull Deep-V Bottom w/Flared Bow
- Hull Deck Joint Mechanically, Chemically Bonded
- Ladder, swim platform 3 Step, SS Hidden
- Lighting Navigation Lights, SS and International Compliance
- Logo SS, Chris-Craft Branded
- Ski Tow- Stainless Steel
- Swim Platform Integral

- Swim Platform Grabhandle SS
- Beverage Holders SS
- Bolsters Padded Gunwhale Mounted
- Drains SS
- Grabrails SS
- Helm Compass, Dash Mounted
- Helm Dash, Gauge and Switch Panels w/Silver Perforated Panels
- Helm Dash Light Dimmer
- Helm Ignition Safety Switch(es)
- Helm Model Designator, SS
- Helm Steering Wheel, Mahogany
- Helm Steering, Tilt w/Power Assist
- Helm Stereo Remote, MP3/USB Inputs w/Fusion Bluetooth Enabled
- Lighting LED courtesy
- Outlets/Input 12V Accessory Outlet(s)
- Outlets/Input USB Auxiliary Input
- Speakers JL Audio Sound System (\*includes transom speakers)
- Stereo System Fusion, AM/FM/Bluetooth/USB w/ subwoofer
- Upholstery Construction High Density Foam with Antimicrobials and Open Cell Mesh for Drying
- Vinyl Heavy Duty, Stain/UV Resistant
- Vinyl Multiple Design/Color Selections
- Windscreen Curved Tempered Glass
- Windscreen SS Frame
- Battery Switch w/Breakers
- Battery Tray(s)
- Bilge Pump w/Autofloat System
- Electric Wiring Color Coded and Numbered w/Duetch Connectors
- Electrical Bonding System
- Fuel System EPA Compliant

#### Standard Equipment

- Mercury V8 6.2L (300 HP) B3 DTS
- Teak Bow Accents w/SS Inserts and Chris-Craft SS Logo Inlay
- Teak Cockpit Steps
- Teak Helm Footpad / Footrests
- · Air Intakes SS
- Hull Stringer System and Liner, 1 Piece Fiberglass Foam Filled for Flotation and Noise Reduction
- Swim Ladder 3 Step, SS Hidden
- Swim Platform Integral w/ 3-Step Ladder
- Top Bimini canvas top w/SS bows and color fast acrylic
- Ventilation Grates SS
- Helm depth Finder LCD
- Helm Digital Gauge Package, Chris-Craft Branded
- Helm Engine Controls, Electronic Control EVC/DTS/DEC
- Helm Engine Control, Chrome, Side Mounted
- Helm Horn, Electric Trumpet
- Seating Aft Bench, Molded
- Seating Forward, Circular w/Forward Facing Port and Starboard Lounges
- Seating Helm Bucket Seats w/Integrated SS Handrails and Flip-Up Bolsters and mahogany inserts
- Seating Portside Passenger, bucket w/integrated SS handrails, flip-up bolsters and mahogany inserts
- Seating Sunpad, Large Aft w/ Transom Walk-Over
- Stowage anchor under forward seat
- Stowage Aft Cockpit, Underseat
- Stowage aft deck compartments
- Stowage Bimini, Dedicated Under Engine Hatch
- Stowage Bow, Port and Starboard Recessed
- Stowage Coaming w/Beverage Holders
- Stowage Infloor Ski/Rod
- Stowage Infloor w/Built-In Cooler
- Windscreen Tempered Glass, Center Walk-Thru
- Bilge System Electric w/Blowers
- Engine Compartment Stowage
- Engine Hatch w/SS Hinges and SS Gas Shocks
- Engine Hatch Insulation Acoustical Barrier, Silver Mylar
- Fire Extinguish System Automatic w/Manual Override
- Fuel System Aluminum Tanks w/Anti-Siphon Valves and Electric Sending Units