Chris-Craft Chris Craft Calypso 30 Price

Base Price

Specifications

Length Overall	30'6"
BEAM	10'2"
Dry Weight	8,700 Lbs
Tested Weight	
Draft	21"
Draft Up	
Draft Down	
Air Draft	
Deadrise/Transom	
Max Headroom	
Bridge Clearance	8'4"
Weight Capacity	
Person Capacity	12
Fuel Capacity	203 Gallons

Water Capacity	31 Gallons
Length on Trailer	
Height on Trailer	
Trailer Weight	
Total Weight	
Aft Deck	
Salon Inside Width	
Salon Fore & Aft	
Salon Height	
Salon Volume	
Galley Volume	
Master SR Width	
Master SR fore & Aft	
Master SR Overhead	
Master SR Volume	
Eng. Room Volume	


Acceleration Times & Conditions


Time to Plane	
0 to 20	
Ratio	
Props	
Load	
Climate	


Builders Commentary


Perfect for a day of sporting or an evening cruise with up to 12, this boat has it all. Clever seating folds down - or up - for more room to move freely about on deck. And a convenient kitchen with refrigerator, sink and optional grill makes entertaining a breeze.


Interior




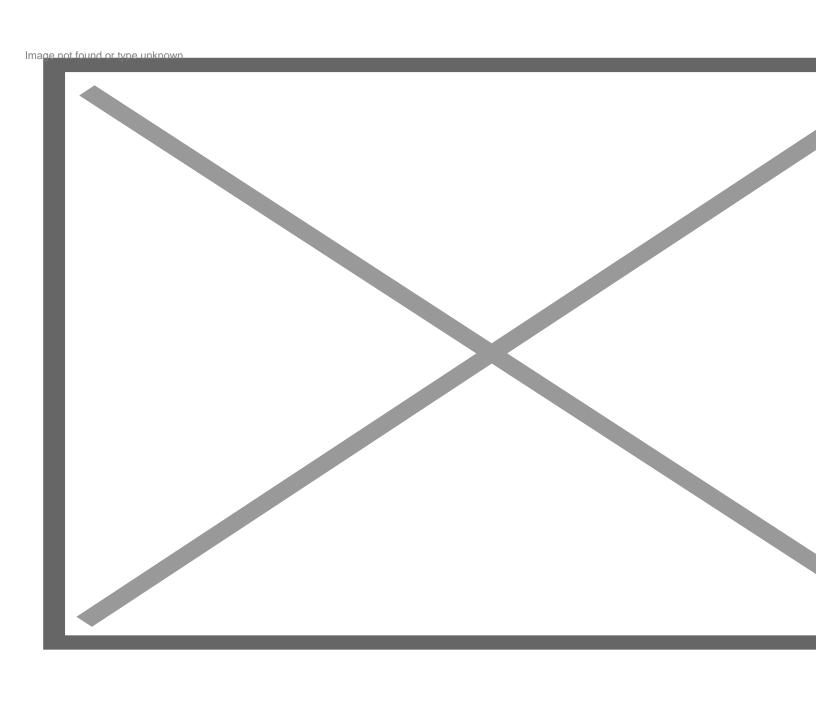


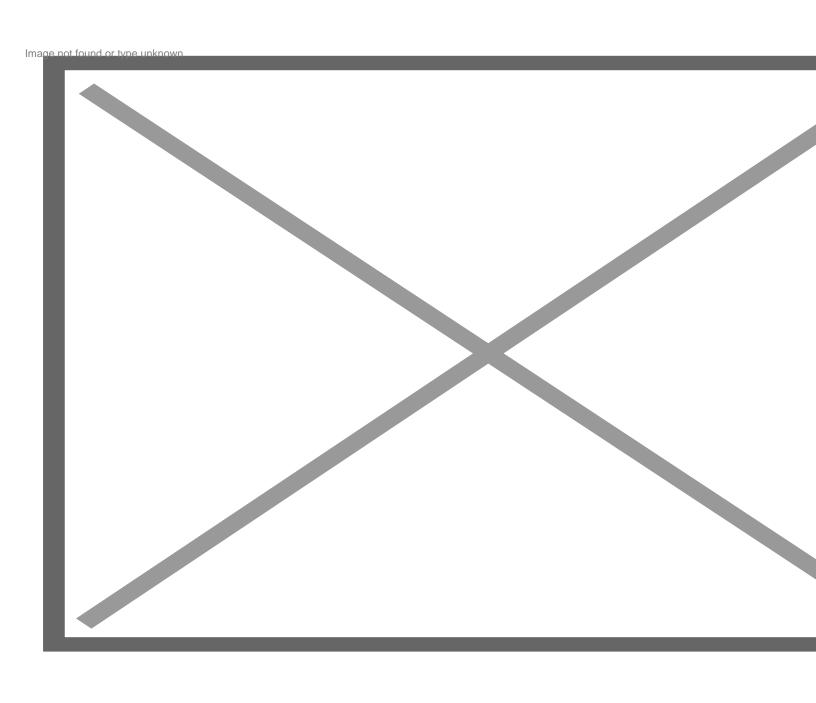





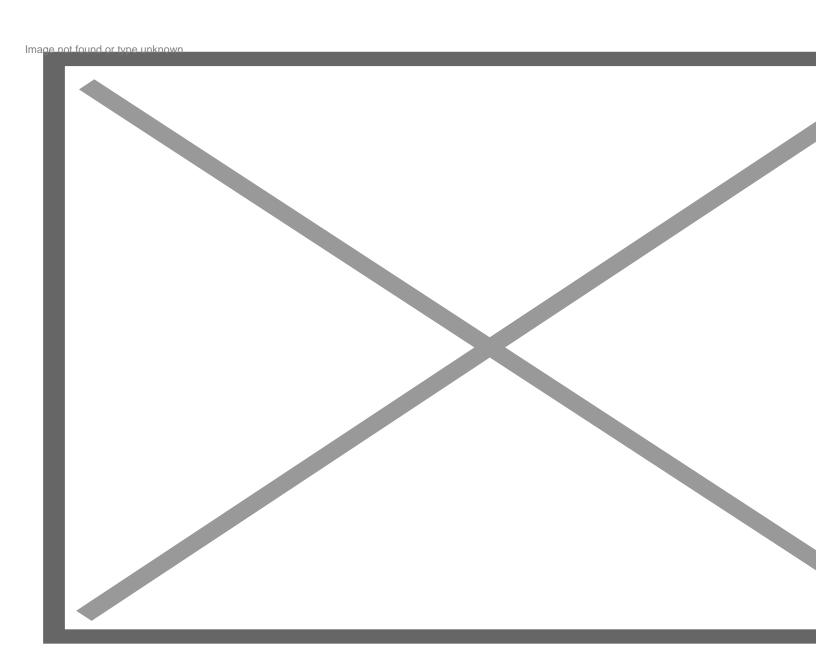












Standard Features

• Mercury - Push Button Start

- Teak Caulk Color Choice Black or Blonde
- 3 Yr Chris-Craft Protection Plan
- 5 Yr Transferable Hull/Structural Warranty
- Bow Scuff Plate SS
- Certifications and Standards NMMA, ABYC, USCG
- Color Selections boot stripe Multiple Color Selections
- Color Selections Base Gel, Ivory Cream
- Deck Fill Plates SS
- Deck Diamond Pattern Non-Skid, Fiberglass
- Flag/Pennant Embroidered Chris-Craft and US Flag Kit w/SS Magnetic Pole and Base
- Gunnel Trim Rubrail Molded PVC w/SS Insert
- Hardware Bow and Stern Eyes, SS
- Hardware Bow Light Cover, SS
- Hardware Chrome Plated SS Fasteners
- Hardware Cleats, SS Mooring
- Hardware High-End Fit & Finish w/316L SS and Chris-Craft Logo
- Hardware Thru-Hull Fittings, SS
- Hull Chris-Craft Trademark Tumblehome Design
- Hull Deep-V Bottom w/Flared Bow
- Hull Deck Joint Mechanically, Chemically Bonded
- Ladder, swim Stowaway
- Lighting Navigation Lights, SS and International Compliance
- Logo SS, Chris-Craft Branded
- Outboard Engine Mounting w/SS Chris-Craft logo plates
- Self Bailing Cockpit
- Swim Platform Integral
- Swim Platform Grabhandle SS
- Beverage Holders SS
- Bolsters Padded Gunwhale Mounted
- Coaming Bolster forward and aft
- Drains SS
- Fishing fish box, In Floor Storage
- Fishing live well, w/light
- Grabrails SS
- Helm binnacle mount controls

- Helm Compass, Dash Mounted
- Helm Dash, Gauge and Switch Panels w/Silver Perforated Panels
- Helm Dash Light Dimmer
- Helm Electronics Garmin VHF Radio
- Helm Ignition Safety Switch(es)
- Helm Model Designator, SS
- Helm Steering Wheel, Mahogany
- Helm steering wheel, crafted SS (description)
- Helm Steering, Tilt w/Power Assist
- Helm Stereo Remote, MP3/USB Inputs w/Fusion Bluetooth Enabled
- Lighting LED Courtesy
- Outlets/Input 12V Accessory Outlet(s)
- Outlets/Input USB Auxiliary Input
- Speakers JL Audio Sound System (*includes transom speakers)
- Stereo System Fusion, AM/FM/Bluetooth/USB
- Transom Entrance gate with latch
- Upholstery Construction High Density Foam with Antimicrobials and Open Cell Mesh for Drying
- Vinyl Heavy Duty, Stain/UV Resistant
- Vinyl Multiple Design/Color Selections
- Windscreen Curved Tempered Glass
- Windscreen SS Frame
- Battery Charger w/galvanic isolator
- Battery Switch w/Breakers
- Battery Tray(s)
- Bilge Pump w/Autofloat System
- Electric Wiring Color Coded and Numbered w/Duetch Connectors
- Electrical Bonding System
- Fuel System EPA compliant

Standard Equipment

- Twin Mercury Verado (225 HP x 2) 4 Stroke DTS and SeaStar EPS
- Synthetic Teak Esthec Foredeck and Anchor Locker
- Synthetic Teak Esthec Footpad / Footrests

- Synthetic Teak Esthec Swim Platform
- Teak Helm Console Accents
- Anchor bow locker, fiberglass w/SS gas shock
- Hull Stringer System and Liner, 1 Piece Fiberglass Foam Filled for Flotation and Noise Reduction
- Trim Tabs Lenco
- Trim Tabs Lenco w/indicators
- Door Wind, Hinged, Folds to Deck in Bow Area
- Door Cockpit Side Entry (Dive Door with Folding Ladder)
- Helm Engine Controls, Electronic Control EVC/DTS/DEC
- Helm Horn, Electric
- Seating Aft Bench, Folding w/Rod Holders
- Seating port cockpit fold out bench with pop up back rest
- Seating starboard cockpit fold out bench with pop up back rest
- Seating Aft U-Shaped
- Seating Aft U-Shaped, Aft Bench w/Port and Starboard Fold out Seating (or Open Config)
- Seating Helm, Dual Chairs w/Individual Flip-Up Bolsters and Arm Rests
- Seating Portside, Aft Facing Sun Lounger
- Shower Transom
- Sink SS with Faucet
- Stowage aft deck compartments
- Stowage Bow, Port and Starboard Recessed
- Stowage Helm Underseat
- Stowage Helm Footrest w/Battery Switch
- Stowage Port and Starboard Underseat
- Cabinetry Wood Veneer, Hand Crafted
- Interior Wood Package
- Countertop Custom, Solid Surface
- Dockside Pumpout
- Sink Basin w/Hot and Cold Water
- Stowage Lower Cabinet
- Toilet Tecma Porcelain w/Macerator and Dockside Pumpout
- Fuel System Aluminum Tanks w/Anti-Siphon Valves and Electric Sending Units
- Pump Freshwater, Pressurized
- Water / Holding Tank Level Monitor electric

Options

- Bow Docking Lights LED
- Bow Thruster
- CE Certification
- Cover Cockpit & Bow (Color same as canvas top)
- Cover Twin Outboard (Navy, Toast or Black)
- Covering Boards Synthetic Teak
- Electric Grill With Inverter
- Fender Clips (6)
- Forward Table Package
- Garmin 8612 xsc 12" Multifunction Display
- Garmin 8616xsc 16" Multifunction Display ()
- Garmin 8612xsv 2-12" Multifunction Displays (Dual Screen) ()
- Hot Water Heater
- Mediterranean Storable Sun Shade
- Ocean Shipping Cradle
- Painted Underside of Hard Top or Pilothouse
- Premium Audio System
- Sirius Satellite Radio USA & CAN Only (no subscription)
- Ski Pylon Removable
- Table Teak Cockpit
- Underwater Lights Multi-Color (2)
- Macerator with Overboard Discharge
- Water Ready Twin Engine Includes Batteries
- Windlass with SS Anchor and Approx 200' line
- Windlass with SS Anchor and Approx 200' chain