Rinker 29 QX Price

Base Price

Specifications

Length Overall	29'2"
BEAM	9'1"
Dry Weight	
Tested Weight	
Draft	36"
Draft Up	22"
Draft Down	36"
Air Draft	
Deadrise/Transom	
Max Headroom	
Bridge Clearance	
Weight Capacity	
Person Capacity	
Fuel Capacity	75 Gallons

Water Capacity	10 Gallons
Length on Trailer	
Height on Trailer	
Trailer Weight	
Total Weight	
Aft Deck	
Salon Inside Width	
Salon Fore & Aft	
Salon Height	
Salon Volume	
Galley Volume	
Master SR Width	
Master SR fore & Aft	
Master SR Overhead	
Master SR Volume	
Eng. Room Volume	

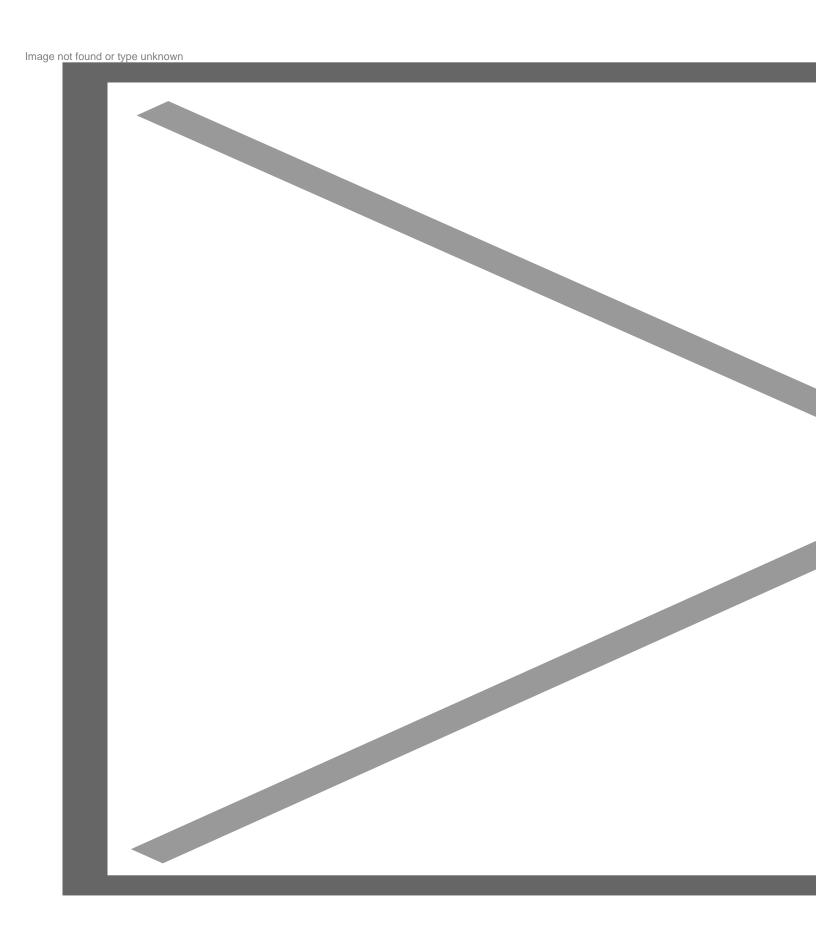
Acceleration Times & Conditions


Time to Plane	
0 to 20	
Ratio	
Props	
Load	
Climate	


Builders Commentary


With standard features alone, you'll get more out of your time on the water with this 29 footer. Or, choose from dozens of upgrades like the new hardtop and shore power with the fridge and freezer.


Interior











Standard Features

Cabin

- Cabinetry Studio Teak
- Door Locking Cabin
- Port Lights Opening
- Solid surface -Lids and Surfaces
- V-Berth

Canvas

Bimini Top with Boot, Color Coordinated

Cockpit

- Courtesy Lights
- Cushioned Armrests at Throttle Position
- Cup holders: Stainless Steel
- Integrated Trash Container -Removable
- Sink w/ Refreshment Center, Pressurized Water
- Solid surface -Lids and Surfaces
- Seating Dual Bucket Seats with Flip-up Bolsters
- Storage Cooler Space
- Storage Port Side Dash Glove Box
- Storage Transom Storage/Trunk
- Shower Transom, Pressurized
- Table Stowable

Construction

- Anchor Storage Locker w/ Cradle
- Cleats Stainless Steel Pull-up

- Deck Access Walk-thru with Molded-in Steps
- Deck Hatch Low Profile
- Docking Lights LED
- Electric Engine Hatch Lift
- LED Engine Compartment Lighting
- Rub Rail Black or White with Stainless Insert
- Ski-Tow Transom Mounted, Stainless Steel Eye
- Walk-thru Transom Entrance
- Windshield With Walk-thru, Tinted Safety Glass

Electrical

· Dual Battery System with Switch

Entertainment

- Stereo Kicker® KMC10 Bluetooth® AM/FM Weather Band
- Remote Transom Digital Display

Flooring

- Bamboo Deck Golden Amber Snap-in, Softstep
- Bamboo Deck Silver Stone Snap-in, Softstep

Head

Toilet - Portable

Helm

- Chartplotter Simrad Multifunction Display Go5
- · Dash and Helm Accents
- Digital Depth Gauge
- Steering Tilt, 5 Position
- Trim Tabs, Controls w/ LED Indicators

Options

Canvas

- Full Canvas Enclosure Sides, Forward, Aft (Pkg 4)
- Storage Cover Cockpit (Pkg 2)
- Hardtop Cockpit Cover (Pkg2)

Cockpit

- Filler Cushions Aft Cockpit
- Sun pad Foredeck

Construction

- Anchor Windlass -All Chain Rode; 90'
- Anchor Stainless Steel Upgrade
- Arch "Eyebrow" w/ Ski-Tow Black or White(includes Amp, Sub, Speakers)
- Arch Folding "Eyebrow" w/Ski-Tow Black or White (includes Amp, Sub, Speakers)
- Automatic Fire Extinguishing System
- Bow Scuff Plate
- Canadian Certification
- Cradle Shipping
- US or Canadian Flag with Removeable Flagpole
- Fender Clips
- Intl. CE Equipment
- Oil Drip Tray
- Silent Choice
- Swim Lights -- Blue LED

Electrical

- Shore Power & Refrigerator/Freezer combo 110V
- Shore Power & Refrigerator/Freezer combo 220V

Engine

• Mercury® 6.2L 300HP + Bravo 3® Drive CAT

- Mercury® 6.2L 350HP + Bravo 3® Drive CAT
- Mercury® 8.2L 380HP + Bravo 3® Drive CAT
- Mercury® 8.2L 430HP (DTS?) + Bravo 3® Drive CAT
- Mercury® (Expt Only) 6.2L 300HP + Bravo 3® Non-CAT
- Mercury® (Expt Only) 6.2L 350HP + Bravo 3® Non-CAT
- Mercury® (Expt Only) 8.2L 380HP + Bravo 3® Non-CAT
- Volvo® V8-300HP-C + DPS CAT
- Volvo® V8-350HP-C + DPS CAT
- Volvo® V8-380HP-C + DPS CAT
- Volvo® V8-430HP-C + DPS CAT

Engine Systems

- Mercury® Active Trim
- Digital Control
- Remote Trim/Tilt Switch, Transom (n/a with Digital Ctrl)
- MerCruiser® SeaCore® Drive
- Volvo® Penta Ocean X Drive

Entertainment

- Stereo Kicker® KMC20 Bluetooth® Sirius Satellite
- Stereo Kicker® Amp and Subwoofer
- Speakers Blue LED

Cockpit

Toilet - Pump Out

Helm

Speed Control System - Zero Off