Key West 210 BR

Price

Base Price

Prices, features, designs, and equipment are subject to change. Please see your local dealer or visit the builder's website for the latest information available on this boat model.

Specifications

Length Overall	21' 1" 6.4 m
BEAM	8' 2.4 m
Dry Weight	1,900 lbs. 861.82 kg
Tested Weight	
Draft	12" 0.3 m
Draft Up	
Draft Down	
Air Draft	
Deadrise/Transom	
Max Headroom	
Bridge Clearance	
Weight Capacity	
Person Capacity	

Fuel Capacity	50 gallons 189.27 L
Water Capacity	
Length on Trailer	
Height on Trailer	
Trailer Weight	
Total Weight	
Aft Deck	
Salon Inside Width	
Salon Fore & Aft	
Salon Height	
Salon Volume	
Galley Volume	
Master SR Width	
Master SR fore & Aft	
Master SR Overhead	
Master SR Volume	
Eng. Room Volume	


Acceleration Times & Conditions

Time to Plane	
0 to 20	
Ratio	
Props	
Load	
Climate	

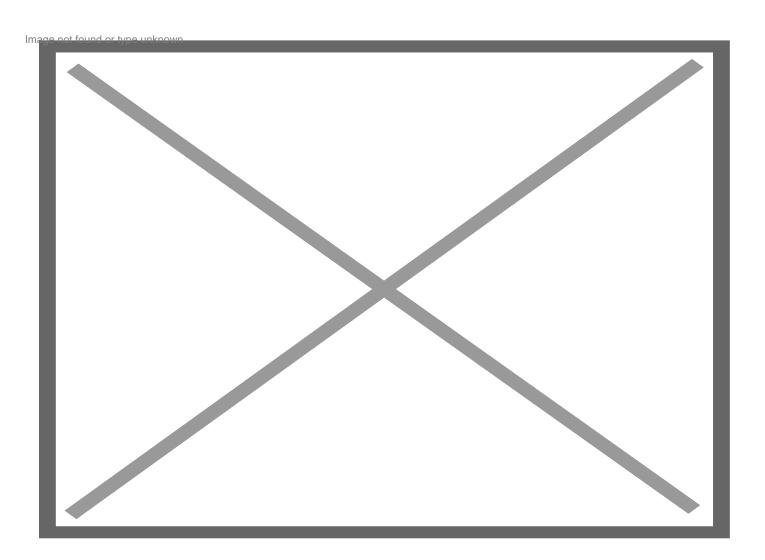
Builders Commentary

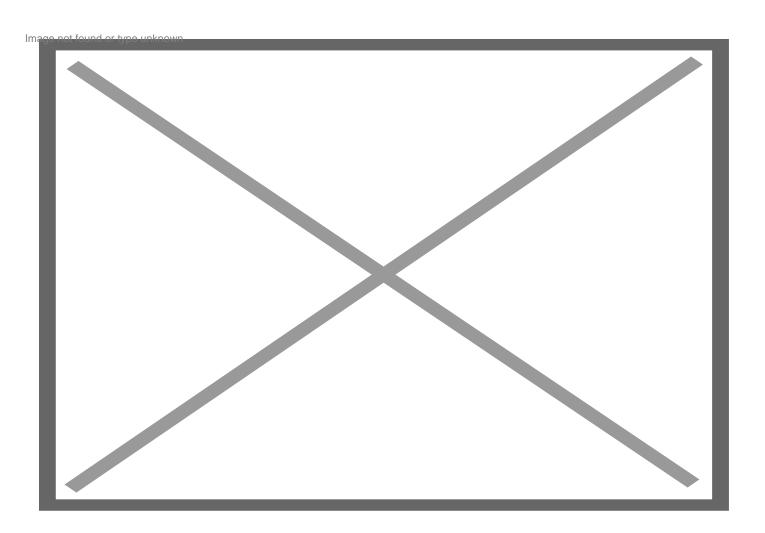
The 210 Bay Reef is our first venture into the performance bay boat market adding a pro-level to our extensive and growing line up. The 210 BR represents a bold new approach in hull design. We've kept the time-proven great ride of the 19-degree deadrise hull, but we've added a lifting pad to the bottom and an integrated jack plate to the transom. Now you can have it all with improved performance, fuel economy, and a great ride, and as a bonus, it even sports a bit less draft. The improved hull isn't all you get. The interior has been tweaked and squeezed to get everything a serious fisherman could ask for such as space for 10 7+' rods in the lockable rod boxes, dual live wells, spacious front and rear deck, under gunwale molded-in rod racks, and the first bay boat in its class with a potty room under the console. Yes, this is a family-friendly bay boat as well with features such as fold-away jump seats in the rear deck, and generous cup holders throughout. Check out the pictures and then check out the real deal at a dealer near you.

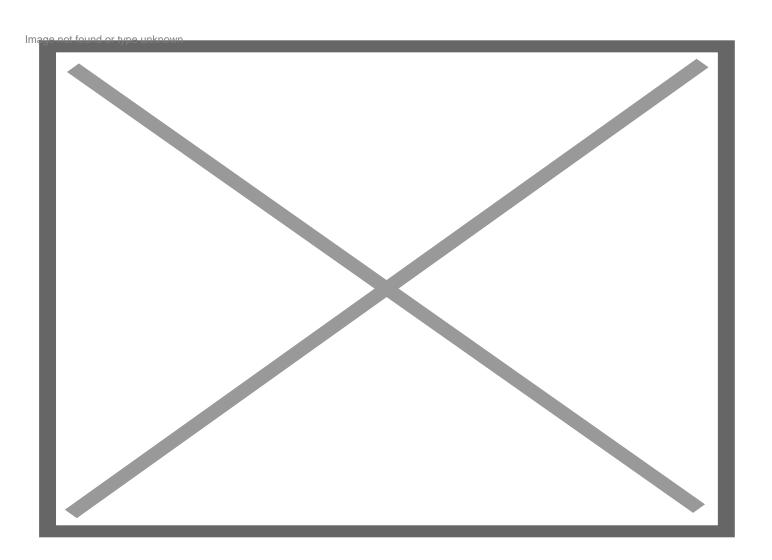
Layout

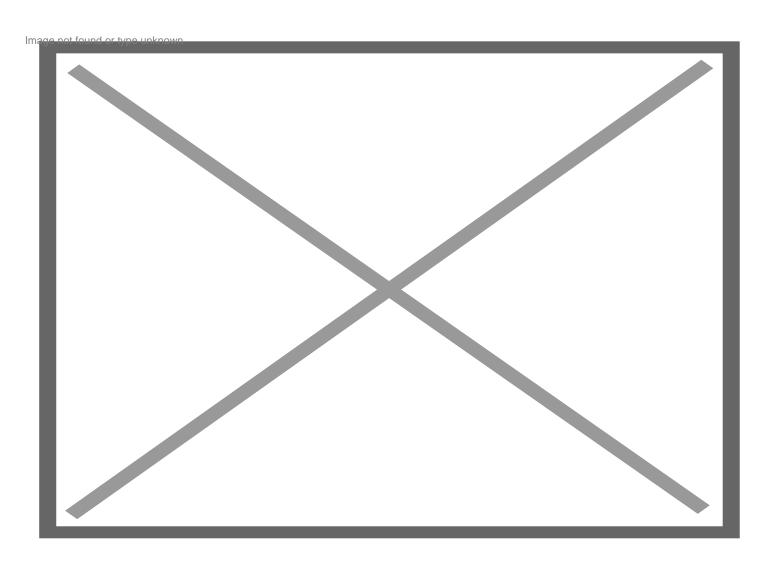



Interior











Standard Features

- Live/Release wells front and rear decks.
- 2 Rod Boxes lockable with 5 rod capacity each.
- Folding jump seats in the transom store flush and out of the way.
- Molded-in seat with cushions on front of the console.
- Closed cell positive foam flotation
- Cup holder on console.
- Sea Star hydraulic steering.
- Cockpit bolsters.
- Changing room under console can accommodate a potty.
- Generous bow casting deck.
- Recessed horizontal gunwale rod racks.
- Molded non-skid inner liner.

- Folding stern light.
- · Courtesy lights.
- · Black accents.
- 4 SS trolling rod holders with integrated drains.
- Pull up cleats.
- Compass.
- Electric horn.
- Large storage compartment in bow.
- Stainless Steel Hardware.
- Bilge Pump with Automatic Switch
- Rear Storage for Battery and Accessories
- Engine builder matched analog gauge package.
- Bow and rear casting decks.
- Tinted windshield with SS grab rail
- Troll motor harness and plug.
- Built-In Fuel Tank
- Foam Injected Fiberglass Stringer System
- High Speed Pick-Up Livewell
- Self-Bailing Cockpit
- Ten (10) Year Hull Warranty
- No Wood-No Rot Construction

Options

- Sea Star hydraulic tilt steering.
- Pull up fender holders, set of 4.
- Dual battery switch and wiring.
- Trim tabs.
- Bow lifting eye.
- · Poling platform.
- Push pole.
- Push pole brackets.
- Quick release bracket for Minn Kota Riptide troll motor.
- Troll Package; Minn Kota 24V Riptide 70lb thrust hand control with wiring and dual charger.
- Troll package; Minn Kota Riptide 24V hand control 80 lb thrust with wiring and dual charger.
- Stereo and MP3 port with 4 speakers.

- Flip flop cooler seat with 94Qt. cooler.
- Casting seat base only.
- Casting seat with base and pole.
- Bow cushion.
- Outrigger bases and/or outriggers.
- T-top deluxe with radio box, spreader lights, and rocket launchers.
- · Stainless steel bimini top and boot.
- Aluminum bimini top and boot.
- Sunbrella console cover.
- Flip flop cooler cover.
- · Leaning post cover.
- T-top spray shield.
- T-top gull wings.
- Yamaha multi function tachometer and speedometer.
- Yamaha Command Link 2 gauge package.
- Swim platform, molded fiberglass with telescoping SS ladder.
- Additional pull up cleat or cleats.
- Side grab rails.
- Deluxe leaning post with back rest and rod holders.
- Portable toilet.
- Fresh water shower station.
- Power pole anchor system.
- Auto retract switch and level indicator for trim tabs.
- Rear deck cushion with back rest.
- Minn Kota iPilot 80lb 24 volt Riptide system including quick release and 2 bank charger
- Minn Kota Riptide iPilot 70 lb 24Volt troll motor system including quick release and 2 bank charger
- High-pressure raw water wash down system
- Hydraulic jack plate.
- T-top mooring cover.
- Standard mooring cover.
- Sunbrella mooring cover.
- Shipping cover.
- Recirculating live well forward.
- Recirculating live well aft.