Key West 351 CC

Price

Base Price

Prices, features, designs, and equipment are subject to change. Please see your local dealer or visit the builder's website for the latest information available on this boat model.

Specifications

Length Overall	34' 10" 10.6 m
BEAM	10' 3 m
Dry Weight	8,500 lbs. 3,855.53 kg
Tested Weight	
Draft	18" 0.45 m
Draft Up	
Draft Down	
Air Draft	
Deadrise/Transom	
Max Headroom	
Bridge Clearance	
Weight Capacity	
Person Capacity	

Fuel Capacity	326 gallons 1,234 L
Water Capacity	
Length on Trailer	
Height on Trailer	
Trailer Weight	
Total Weight	
Aft Deck	
Salon Inside Width	
Salon Fore & Aft	
Salon Height	
Salon Volume	
Galley Volume	
Master SR Width	
Master SR fore & Aft	
Master SR Overhead	
Master SR Volume	
Eng. Room Volume	

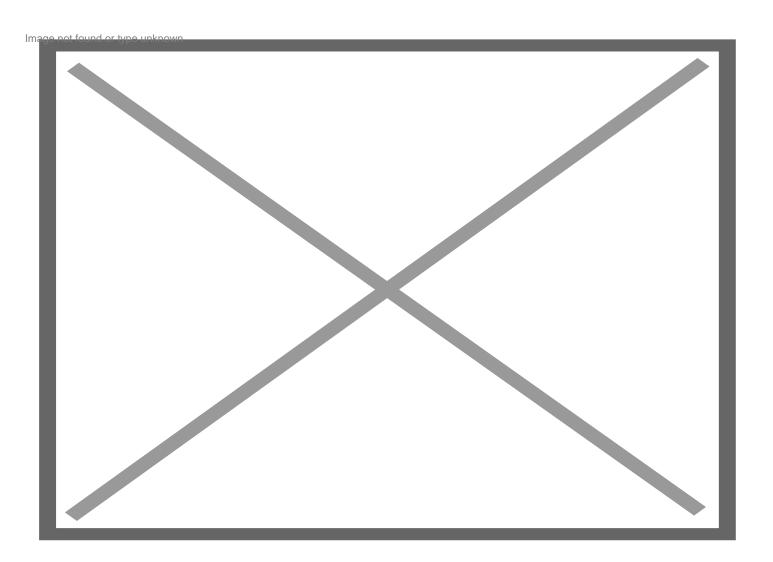
Acceleration Times & Conditions

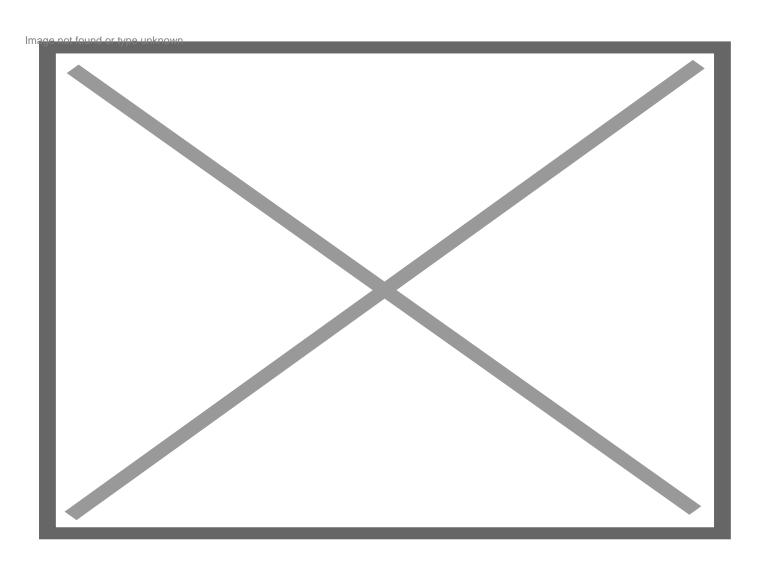
Time to Plane	
0 to 20	
Ratio	
Props	
Load	
Climate	

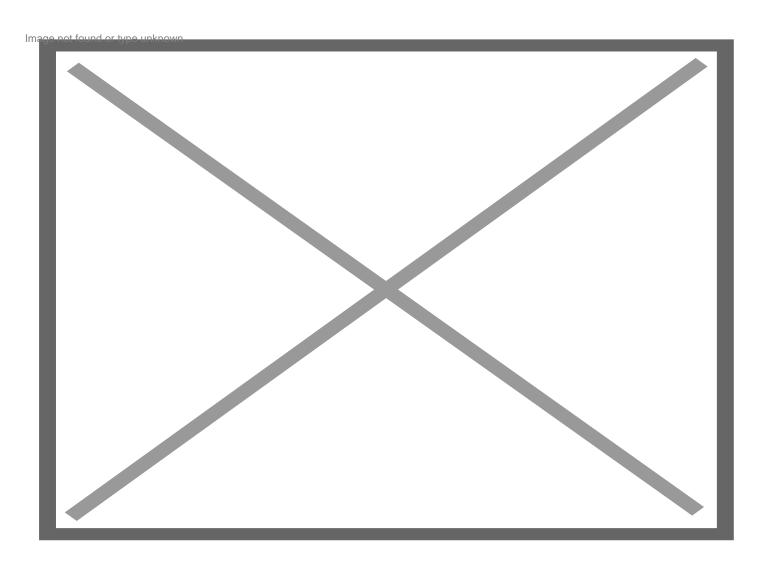
Builders Commentary

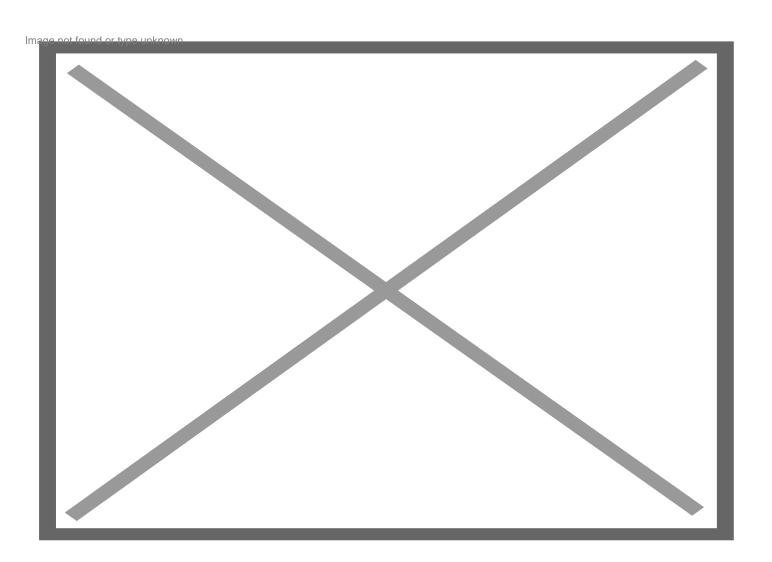
The flagship of the Billistic line, the 351CC represents the finest quality throughout in boat building today. With 30years of experience in building some of the safest boats on the water, Key West Boats is stepping up the game with this series. Compare it with other fine boats in every way, from the meticulous attention to detail in the wiring, choice of pumps and plumbing, accessibility to service items, clean finish, and the user-friendly details of layout, this is a serious entry with hardcore offshore capability combined with creature comforts unsurpassed at any price. Billistic Boats will not be available at all Key West Boat outlets.

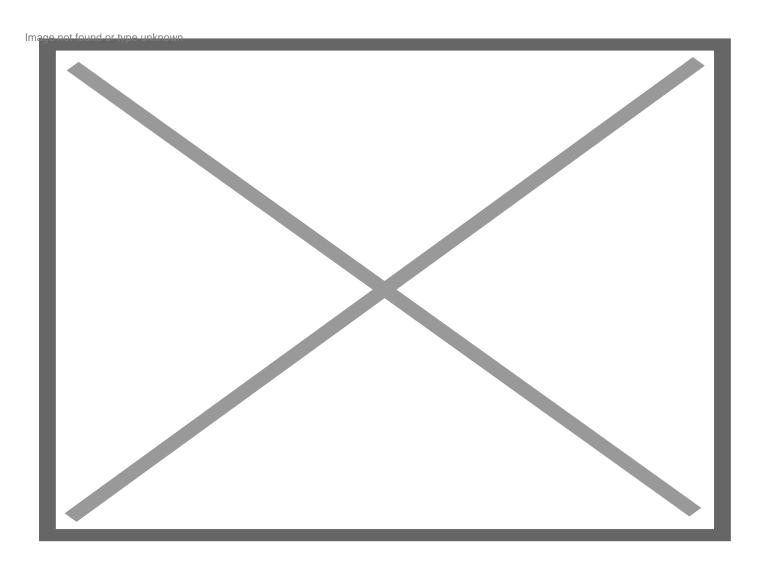
Interior

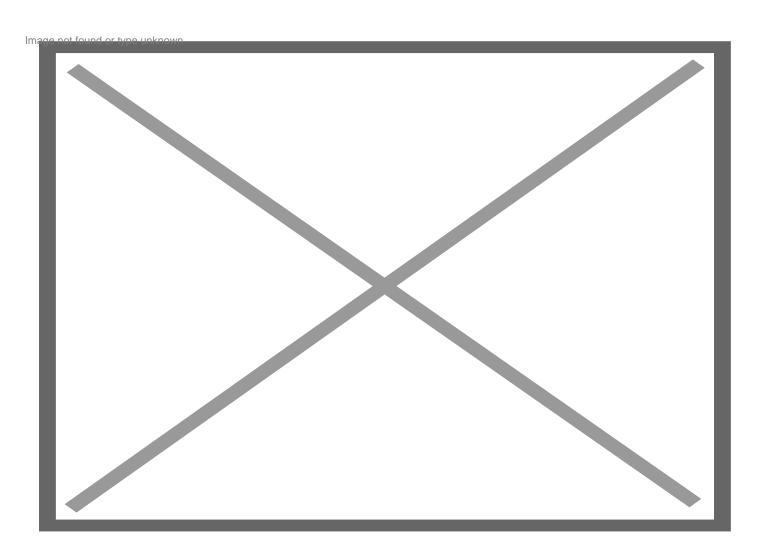


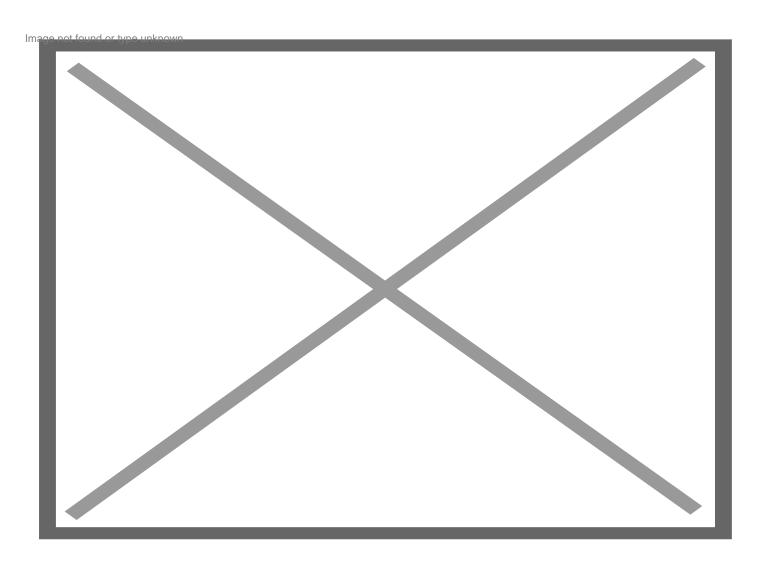


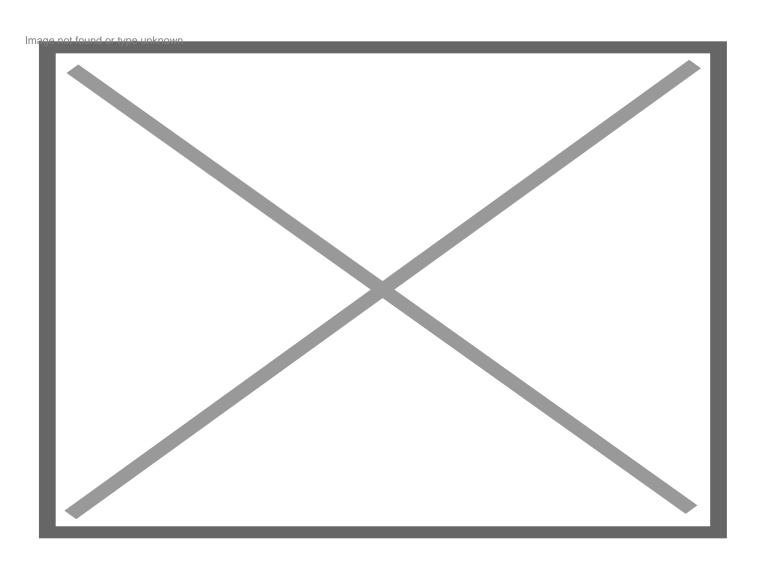


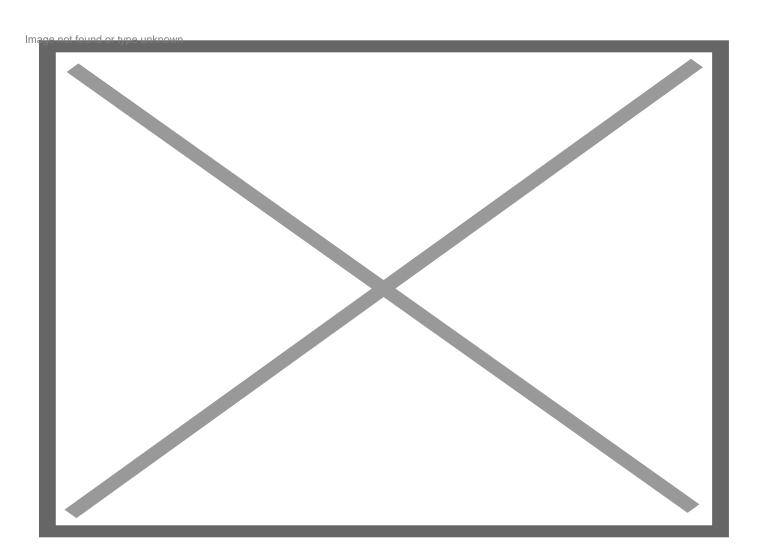















Standard Features

- Fender storage box.
- Windlass
- All storage lids feature gas shock assists.
- Bilge access door for easy service.
- Flush folding rear bench seat.
- Cockpit bolsters throughout.
- Recessed low profile bow rail.
- Convenience center leaning post featuring tackle storage, fresh water, prep station, battery compartment, and fire extinguisher.
- Head mounted pump box with easy service access to pumps.
- Porcelain electric toilet with holding tank.
- Sea Deck lining inside head compartment, steps and floor.

- Hardtop with LED lighting, spreader lights, outrigger ready and speakers. Powder coated frame.
- Edson SS steering wheel with knob.
- Fold out console face for easy access to electronics and wiring.
- Fwd console seat features folding armrests and insulated cooler beneath with overboard drain.
- 2) Lockable rod lockers in gunnels.
- Bow compartments are insulated for cooler space or dry storage.
- Bow seating with cushions and folding back rests.
- Anchor locker with below deck windlass and roller assembly.
- SS through hull fittings with grounding straps and zinc.
- All storage boxes drain overboard.
- 3 Step folding ladder stores flush in the stern.
- Trim tabs with indicators and auto retract.
- Fresh water tank 18 gallon with pump.
- Gas shock assisted lids throughout.

Options

- Hull colors: Black, White, Sand, Sea Foam, Ocean Blue, Ice Blue, Gray
- T-top gull wings.
- Additional pull up cleat or cleats.
- Outrigger bases and/or outriggers.
- Leaning post cover.
- T-top spray shield.