Key West 239 DFS

Price

Base Price

Prices, features, designs, and equipment are subject to change. Please see your local dealer or visit the builder's website for the latest information available on this boat model.

Specifications

Length Overall	23'9" 7.24 m
BEAM	8'6" 2.6 m
Dry Weight	2,800 lbs. 1,270.05 kg
Tested Weight	
Draft	14" 0.35 m
Draft Up	
Draft Down	
Air Draft	
Deadrise/Transom	
Max Headroom	
Bridge Clearance	
Weight Capacity	
Person Capacity	

Fuel Capacity	100 gallons 378.54 L
Water Capacity	
Length on Trailer	
Height on Trailer	
Trailer Weight	
Total Weight	
Aft Deck	
Salon Inside Width	
Salon Fore & Aft	
Salon Height	
Salon Volume	
Galley Volume	
Master SR Width	
Master SR fore & Aft	
Master SR Overhead	
Master SR Volume	
Eng. Room Volume	

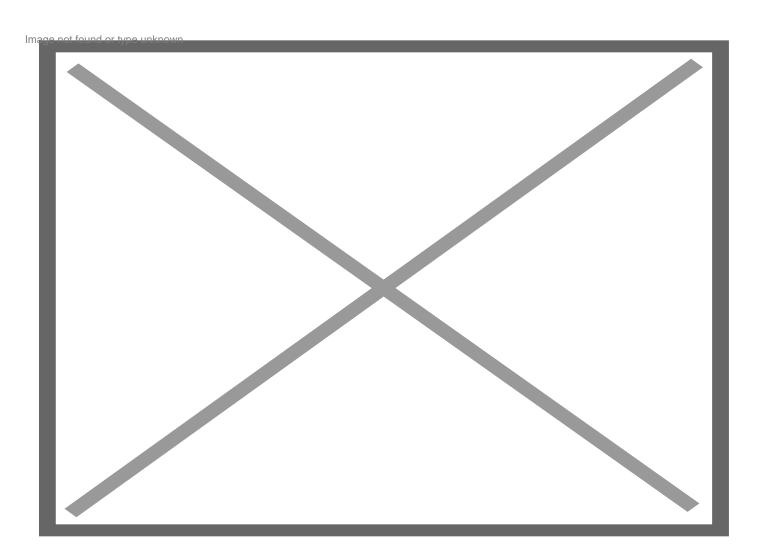
Acceleration Times & Conditions

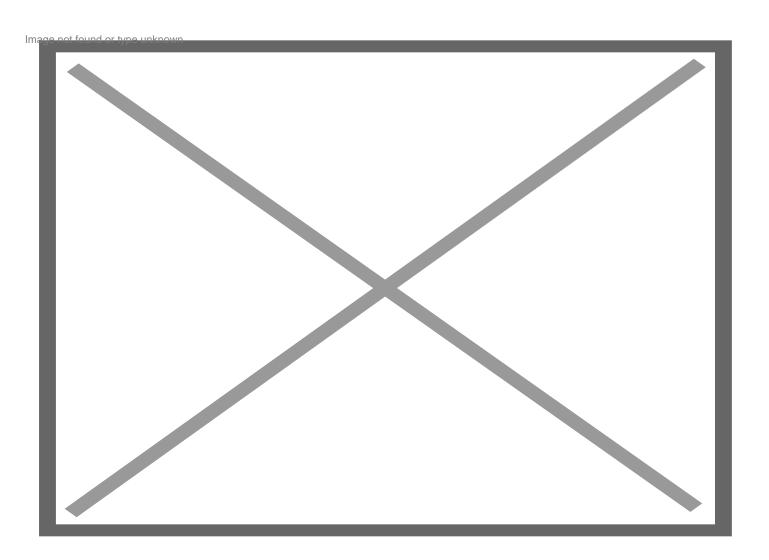
Time to Plane	
0 to 20	
Ratio	
Props	
Load	
Climate	

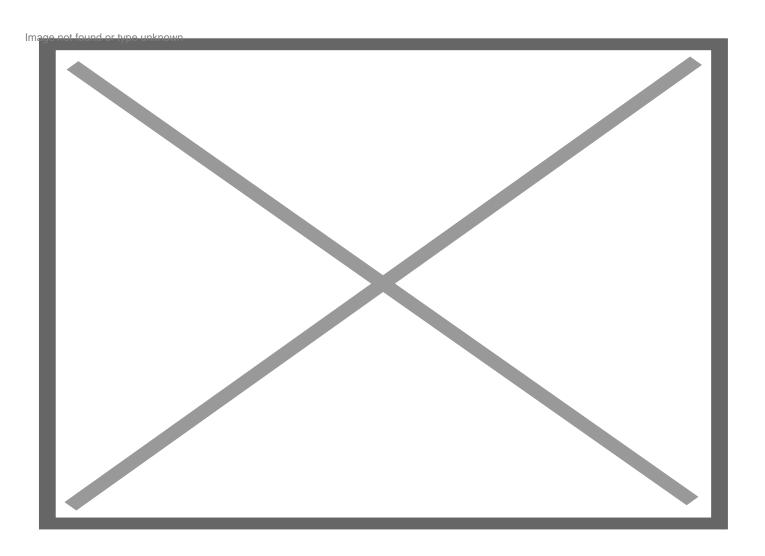
Builder's Commentary

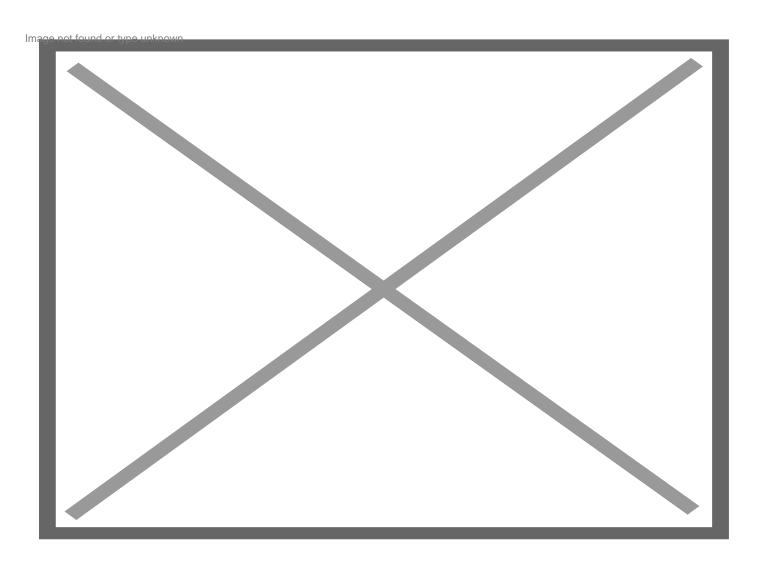
The latest addition to the growing Family Sportsman lineup and the biggest dual console/bowrider to date, the 239DFS is loaded with amenities, comfort, style, and performance. Like the rest of the fleet, this big runabout is self-bailing and foam-filled to provide level and upright flotation – giving your family one of the safest platforms on the water today.

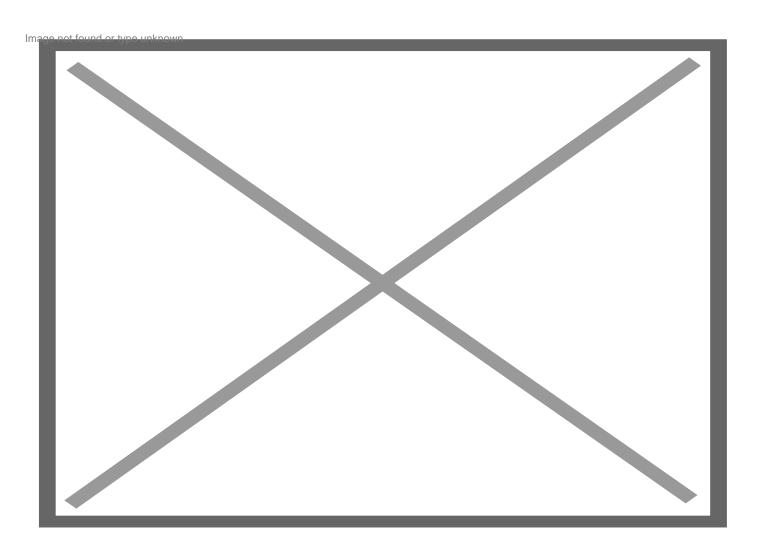
Interior














Standard Features

- Fwd. in floor fish box is macerated with overboard drain.
- Fresh water shower station with a 9-gallon tank.
- 9' X 12" trim tabs.
- Recessed low-profile bow rail.
- · Cockpit bolsters.
- One captain's chair and one back-to-back lounge seat.
- Stereo with MP3 port and 4 speakers.
- Molded in swim platform with telescoping 3-step ladder.
- Sea Star hydraulic steering.
- Bow cushions.
- Bench seat with snap-on cushion.
- Curved walk-through windshield.

- Recessed horizontal gunwale rod racks.
- No Wood-No Rot Construction
- Ten (10) Year Hull Warranty
- Self-Bailing Cockpit
- High-Speed Pick-Up Livewell
- Foam Injected Fiberglass Stringer System
- Built-In Fuel Tank
- Bilge Pump with Automatic Switch
- Two Large Storage Boxes in Bow
- Rear Storage for Battery and Accessories
- Engine builder matched analog gauge package.
- Storage under console.
- Electric horn.
- 12 volt power outlet on dash.
- Stainless Steel Hardware.
- Molded non-skid inner liner.
- Folding stern light.
- · Courtesy lights.
- 4 SS trolling rod holders with integrated drains.
- · Pull up cleats.

Options

- High bow rail.
- Yamaha Command Link 2 gauge package.
- Captain's chair covers, set of 2.
- Sunbrella mooring cover.
- Standard mooring cover.
- Shipping cover.
- Recirculating live well aft.
- Pull-up fender holders, set of 4.
- Dual battery switch and wiring.
- Sea Star hydraulic tilt steering.
- Bow lifting eye.
- Twin Captain's chairs.
- Hydraulic jack plate.

- Compass
- Auto retract switch and level indicator for trim tabs.
- Power pole anchor system.
- Digital throttle and gear shift controls.
- Windlass with remote control.
- Hardtop.
- Sea Star power assist hydraulic steering system.
- Lounge seat cover.
- Spray shield, side curtains, aft curtains, for bimini top.
- Additional pull-up cleat or cleats.